



Create an account


To create a new account, first, go to [elestio signup](#) page

Securely connect elestio to your existing GitHub, GitLab, or Google accounts using OAuth2.

Sign Up to Elestio

 Continue with Github

 Continue with Gitlab

 Continue with Google

[Continue with Email →](#)

Or sign-up using any valid email address:

Sign Up to Elestio

☐ Sign up for our newsletter

(Receive latest news about Elestio features, supported softwares, tips. You can disable this at any time from your account settings.)



Continue with Email

[← Other Sign Up Options](#)

MFA is enabled by default for new accounts created with an email address, and a new code is sent to your email address each time you log in. If you use OAuth, the security of your Elestio account is determined by the security of the login provider you choose (Google, GitHub, GitLab), so make sure MFA is enabled!

TOTP-based MFA from Authy, Google, and Microsoft authenticator is also supported by Elestio. You can manage these after signup inside the account setting. [Click](#) here to know more!

Revision #13

Created 10 January 2022 10:49:27 by Joseph Benguira

Updated 2 November 2022 10:06:30 by Amit