

Overview

We automatically setup all services with several layers of security activated by default.

This includes:

- [Automated SSL / TLS](#)
- [Network Firewall](#)
- [IP Rate Limiter](#)
- [Output Cache](#)
- [Accidental termination protection & Grace period](#)
- [Manage SSH Keys](#)

Each of these features are accessible from your Dashboard via the *Security* tab.



redis-bgrkj

Redis

Running

Open terminal

Delete service

Clone this service

Overview

Tools

Backups

Metrics

Logs

Audit

Security

Alerts

Notes

















Enable/Disable Firewall

⚠️ Disable firewall will delete existing rules

Disable Firewall

Hide Setting

+ Add new rule

Application	Protocol	Port or range/Code	Restricted to	
INPUT	tcp	22	Any IPv4 address , Any IPv6 address	 
INPUT	udp	4242	Any IPv4 address , Any IPv6 address	 
INPUT	tcp	23647	Any IPv4 address , Any IPv6 address	 
INPUT	tcp	24814	Any IPv4 address , Any IPv6 address	 
INPUT	tcp	18445	Any IPv4 address , Any IPv6 address	 
INPUT	tcp	18345	Any IPv4 address , Any IPv6 address	 
INPUT	tcp	18346	Any IPv4 address , Any IPv6 address	 
INPUT	tcp	18344	Any IPv4 address , Any IPv6 address	 

Apply Changes

Rate Limiter

Show Options

Output Cache

Show Options

Manage SSH Keys

Show Setting

Nginx Configuration

Show Config

Revision #12

Created 9 January 2022 13:32:05 by Joseph Benguira

Updated 30 March 2023 17:58:40 by Amit