




File Explorer


From the Tools tab in the service overview, click on the "File Explorer" button.


The first launch can take 1-2 minutes because File Explorer is installed on your service. The next launch is nearly instant.

 **redis-bgrkj**

 Redis

 Running

 Open terminal

 Delete service

Clone this service

Overview

Tools

Backups

Metrics

Logs

Audit

Security

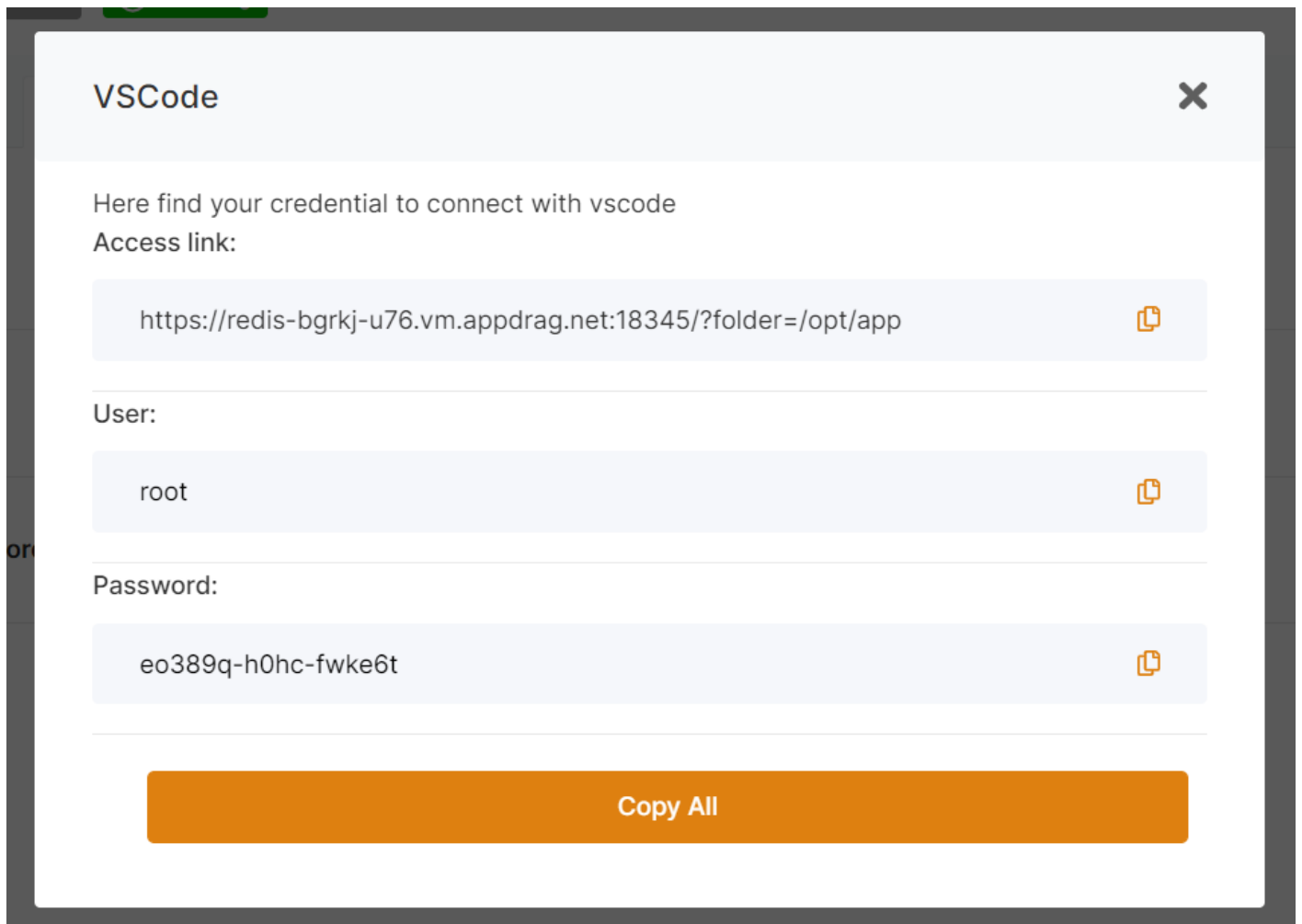
Alerts

Notes

VS Code	Your favorite code editor in your browser	VS Code
File Explorer	Navigate easily to different folders, upload or download files/folders	File Explorer
Reset Password	Reset your SSH/SFTP password	Reset Password
Terminal	Access virtual machine consoles	Terminal

This will open a pop-up window, providing you with a temporary password and Access link.

Copy the temporary password and click on the Access link.



Authenticate with the credentials on the file explorer page:

elestio

File Explorer

Se connecter

Once logged in, you'll be able to browse, edit, download, and upload the files on the server:

elestio

Search...

My files

New folder

New file

Settings

Logout

opt > app

Name ↑	Size	Last modified
data	—	6 hours ago
insight	—	6 hours ago
.env	64 B	6 hours ago
cli.sh	78 B	6 hours ago
config.json	104 B	6 hours ago
docker-compose.yml	461 B	6 hours ago
save.sh	83 B	6 hours ago

Revision #6

Created 9 January 2022 13:17:14 by Joseph Benguira

Updated 29 September 2022 09:42:48 by Amit