





# Upgrade service plan


In the service overview, disable the termination protection then shut down the service, once done you will be able to click on the "Upgrade plan" button and select another service size.

 **redis-bgrkj**

 Redis

 Running

 Open terminal

 Delete service

Clone this service

Overview

Tools

Backups

Metrics

Logs

Audit


Security

Alerts

Notes

Termination protection

Disabled. VM can be powered off and terminated.

Protection deactivated 

Database Admin

Display your database credentials

Display DB Credentials

Admin

Display your software credentials

Display Admin UI

Software

Redis,  
version:  
6

View app logs

Update config

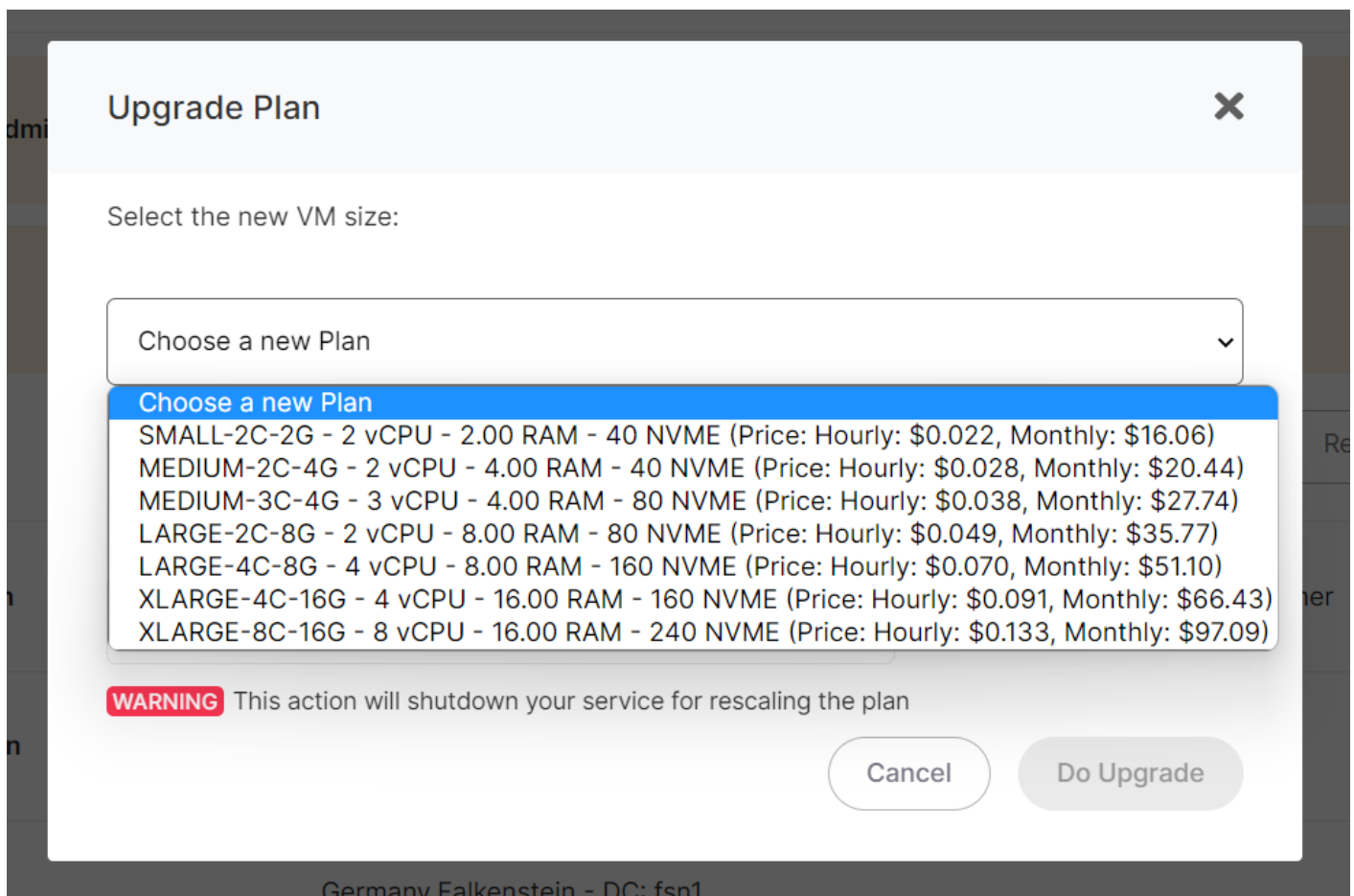
Restart

Change version

Service plan

Server type: SMALL-1C-2G (1 VCPU - 2 GB RAM - 20 GB storage) Provider: hetzner

Upgrade plan



To be able to upgrade your service plan, you must first shutdown your service

When you resize a service you have an option to resize only the CPU & RAM without modifying the disk size, if you check that option, you will be able to downgrade later if needed.

Revision #6

Created 9 January 2022 13:15:23 by Joseph Benguira

Updated 29 September 2022 09:25:55 by Amit